

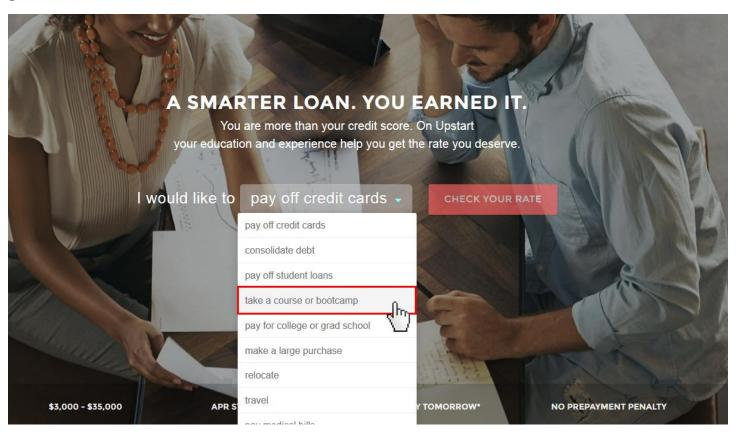


Guide for Applying for Your Loan through Upstart

You're exploring an internship abroad? Congratulations! You've taken an important first step in seeing the world and differentiating yourself from your peers both personally and professionally. Global Experiences has partnered with Upstart to make getting a loan easy. Below is a step-by-step guide to show you exactly how to get approved for your Upstart loan, so you can begin preparing for your Global Experiences program.

1. Select "Take a Course or Bootcamp"

As a professional investment in your future, the Global Experiences programs are categorized under the **course and bootcamp** section. Be sure to select that category on the homepage to get started.



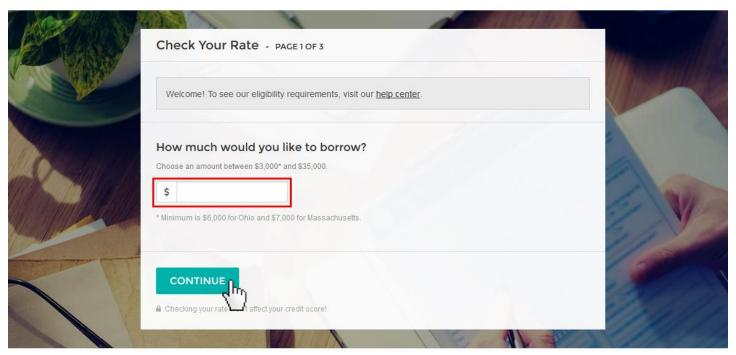




2. Decide How Much You'd like to Borrow

You will have 3 years to pay back your loan; deciding how much to borrow is up to you. Be mindful; with debt you'll incur interest. When budgeting for your program you'll want to factor in the program costs, plus flights, food, and visa cost if applicable. You'll want to make sure your budget accordingly whether through your savings or incurring debt.





TEAM HELP CENTER

CAREERS CONTACT US

PRESS TERMS OF USE

BLOG PRIVACY POLICY

The information on this website does not constitute an offer to sell securities or a solicitation of an offer to buy securities. Further, none of the information contained on this website is a recommendation to invest in any securities. Currently, Upstart Network can sell the securities it issues only to accredited investors on a confidential basis at their request for consideration.

All loans are made by Cross River Bank, a federally insured, New Jersey commercial bank.

Copyright © 2012 - 2015 Upstart Network, Inc. All rights reserved.



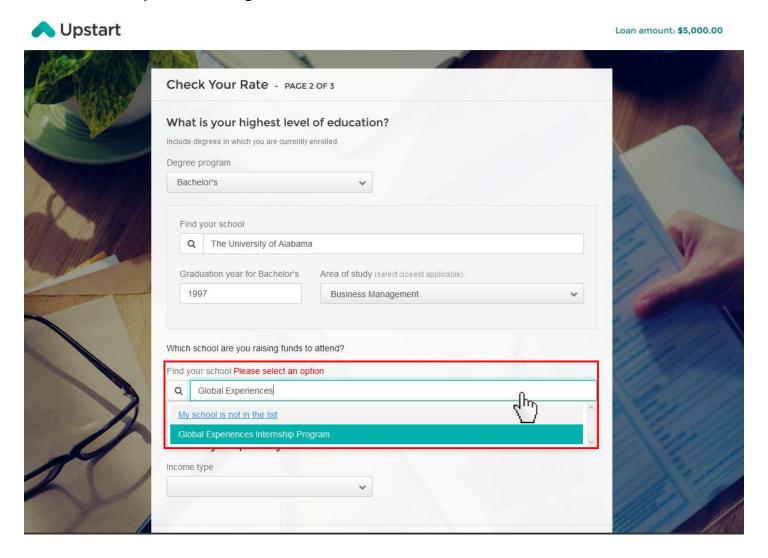




3. Complete the Application

While you may apply for the loan on your own, it is unlikely that you'll be accepted if you are still in school, have little income, or have a lower credit score. If a parent or guardian is willing to support you in this personal, cultural, and professional experience, they are much more likely to be approved and have favorable terms.

You'll be able to select "Global Experiences Internship Program" directly from the menu on which "school" you are raising funds to attend.

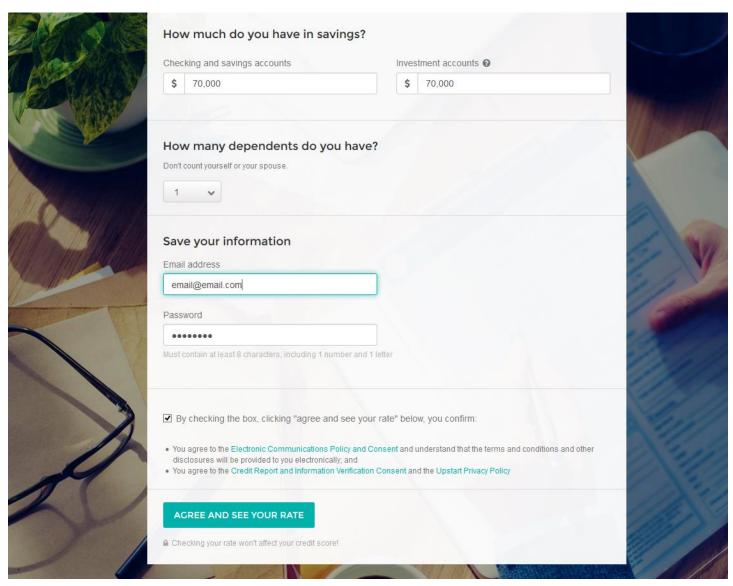






4. Create your Login, and See if you're Accepted

Once completing the application you'll be asked to submit an email address and password. You'll find out very quickly whether you're approved for a loan based on the information you (or a parent) have submitted.



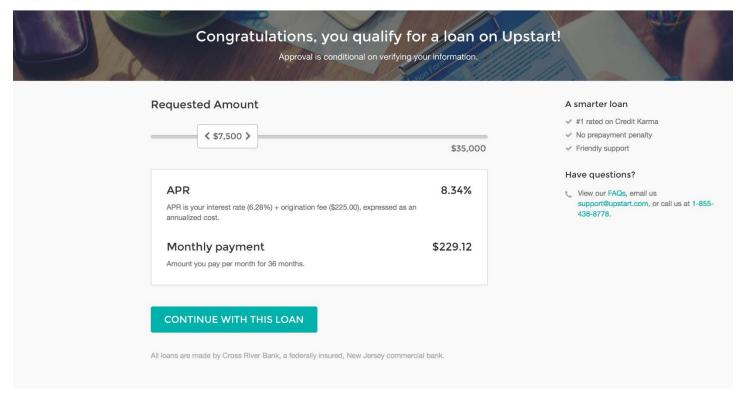




5. Review Terms and Confirm

If you've been accepted, that's it! Upstart makes it easy to review and confirm your loan terms, and after submitting a bit more information, you should receive your loan funds any time between one day and two weeks. You will be on your way to a life changing personal and professional journey.





If you have further questions regarding an Upstart loan for your Global Experiences program, you can review <u>Upstart's FAQ's</u>, contact your program consultant, or call Global Experiences directly at 877-432-2762. We're happy to help!



